KB12260 12V 26Ah

The KB Standard series consists in VRLA batteries - AGM technology (Absorbent Glass Mat), with a design life of 3-5 years and it is designed for general applications such as UPS, telecommunications and electrical applications.



Performance Characteristics

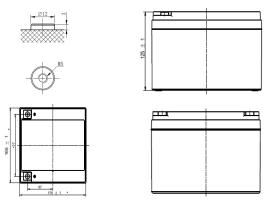
Nominal Voltage	12V				
Dimensions	Length (mm / inch)	166 / 6.54			
	Width (mm / inch)	175 / 6.93			
	Height (mm / inch)	125 / 4.92			
	Total Height (mm / inch)	125 / 4.92			
Approx Weight	(Kg / lbs)	7.8 / 17.2			
Design Life	5 years				
Terminal	M5				
Container Material	ABS				
Rated Capacity	26.0Ah / 1.30A	(20hr, 1.80V / cell, 25°C / 77°F)			
	24.2Ah / 2.42A	(10hr, 1.80V / cell, 25°C / 77°F)			
	22.1Ah / 4.42A	(5hr, 1.75V / cell, 25°C / 77°F)			
	16.3Ah / 16.36A	(1hr, 1.60V / cell, 25°C / 77°F)			
Max. Discharge Current	390A (5s)				
Internal Resistance	Approx 14mΩ				
Operating Temp. Range	Discharge : -20 ~ 60°C (-4				
	Charge : -10 ~ 60°C (14 ~ 140°F)				
	Storage : -20 ~ 60°C (-20 ~ 140°F)				
Nominal Operating Temp. Range	25 ± 3°C (77 ± 5°F)				
Cycle Use	Initial Charging Current le				
	Voltage: 14.4V ~ 14.7V at 25	5°C (77°F)			
	Temp. Coefficient: -30mV/º(
Standby Use	Initial Charging Current le				
	Voltage: 13.5V ~ 13.8V at 25°C (77°F)				
	Temp. Coefficient: -20mV/º(
Capacity affected by Temperature	40°C (104°F)	103%			
	25°C (77°F)	100%			
	0°C (32°F)	86%			
Self Discharge	Fully charged Kaise Stand	ard Series batteries may be			
	stored for up to 6 months at 25°C (77°F) and then a				
	freshening charge is required. For higher temperatures the				
	time interval will be shorter.				

Discharge Constant Current (Amperes) at 77°F (25°C)

Volts/cell	5min	10min	15min	30min	1h	3h	5h	10h	20h
1.80V	66.5	48.6	38.1	24.8	14.6	6.51	4.31	2.42	1.30
1.75V	74.9	53.4	41.6	25.8	15.3	6.63	4.42	2.48	1.31
1.70V	82.5	58.2	44.4	26.8	15.8	6.81	4.53	2.53	1.34
1.65V	91.0	62.8	47.2	28.3	16.2	7.11	4.66	2.58	1.35
1.60V	100.4	68.2	50.5	29.9	16.3	7.32	4.81	2.61	1.36



Dimensions and Terminal (Unit: mm (inches))



Applications

Alarm systems Cable television Communications Equipment Control Equipment Computers Electronic Cash Registers Electric Test Equipment Emergency lighting systems Fire & Security Geophysical equipment

Marine equipment Medical equipment Micro processor based office machines Portable cine & Video lights Solar powered systems Telecommunications systems Television & Video recorders Uninterruptible power supply systems Vending machines

Certifications

ISO 9001:2008 ISO 14001:2008





Discharge Current vs. Discharge Voltage

Final discharge voltage V/CELL	1,8	1,75	1,7	1,6	
Discharge current (A)	l ≤ 0,1CA	0.25CA ≥ I > 0.1CA	0.55CA ≥ I > 0.25CA	I > 0.55CA	

Discharge Constant Power (Watts per cell) at 77°F (25°C)

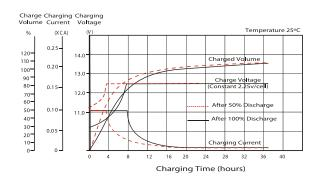
Volts/cell	5min	10min	15min	30min	45min	1h	2h	3h	5h
1.80V	120.2	88.7	70.1	46.6	34.4	28.1	16.3	12.6	8.40
1.75V	132.7	95.9	75.6	48.0	35.4	29.3	16.8	12.8	8.60
1.70V	142.0	102.1	79.6	49.7	36.6	30.1	17.2	13.1	8.80
1.65V	154.4	109.2	84.0	52.0	37.2	30.6	17.4	13.6	9.01
1.60V	166.4	115.9	88.3	54.5	38.6	30.7	18.0	14.0	9.27

(Note) The above characteristics data are average values obtained within three charge/discharge cycles not the mimimum values.

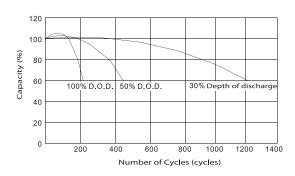
KB12260 12V 26Ah



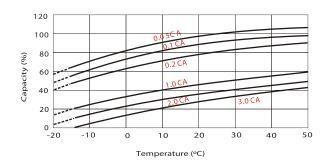
Charging Characteristics (float use)



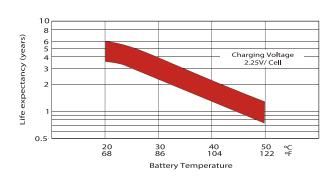
Cycle Life in Relation to Depth of Discharge



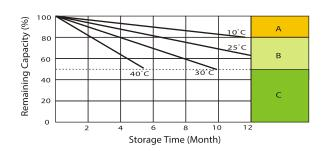
Temperature Effects in Relation to Battery Capacity



Effect of Temperature on Long Term Float Life



Self Discharge Characteristics



A No supplementary charge required (carrry out supplementary charge before use if 100% capacity is required)

Supplementary charge required before use . Optional charging way a below:

1. Charged for above 3 days at limited current 0.25 CA and constant voltage 2.25V / cell.

2. Charged fo above 20 hours limited current 0.25CA and constant voltage 2.45V / cell.

3. Charged for 8-10 hours ar limited current 0.05 CA.

Supplementary charge often fail to recover the capacity.
The battery should never be left standing till this is reached.

IMPORTANT NOTE: The specifications presented herein are subject to revision without notice.